

MMSZ5243B

DISCRETE POWER AND SIGNAL TECHNOLOGIES

5% TOLERANCE

General Description:

Half watt, General purpose, Medium Current Surface Mount Zener in the SOD-123 package. The SOD-123 package has the same footprint as the glass mini-melf (LL-34) package & provides a convenient alternative to the Leadless package.

Features:

- Compact surface mount with same footprint as mini-melf
- 500 mW rating on FR-4 or FR-5 board.
- Class 3 ESD rating (>16 kV) per Human Body Model

Ordering:

• 7 inch reel (178 mm); 8 mm Tape; 3,000 units per reel.

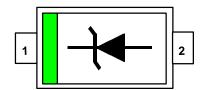
Absolute Maximum Ratings (note 1) TA = 25°C unless otherwise noted

Parameter	Value	Units
Storage Temperature	-55 to +150	οС
Maximum Junction Temperature	-55 to +150	οС
Total Power Dissipation at 25°C	500	mW
Derate above 25°C	6.7	mW/ ^O C
Thermal Resistance (R _{ØJA}) Junction to Ambient (note 2)	340	°C/W
Maximum Temperature Coefficient	0.079	%/°C
Nominal Zener Voltage (V _Z) at 9.5 mA	13.0	V

Note 1: These ratings are limiting values above which the serviceability of any semiconductor device may be impaired

Note 2: FR-4 or FR-5 = 3.5×1.5 inches using minimum recommended Land Pads.

Top Mark: **H3**1: Cathode
2: Anode



Electrical Characteristics

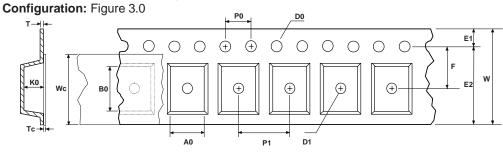
TA = 25°C unless otherwise noted


SYM	CHARACTERISTICS	MIN	MAX	UNITS	TEST CONDITIONS
V _Z	Zener Voltage	12.35 12.22	13.65 13.34	V V	I_{ZT} = 9.5 mA D.C. I_{ZT} = 9.5 mA Pulse 26 mS
Z_{Z}	Zener Impedance		13.0	Ohms	$I_{ZT} = 9.5 \text{ mA}$
Z_{ZK}	Zener Knee Impedance		600	Ohms	$I_{ZK} = 250 \text{ uA}$
I _R	Reverse Leakage		500	nA	V _R = 9.9 V
V_{F}	Forward Voltage		900	mV	I _F = 10 mA

SOD-123 Tape and Reel Data and Package Dimensions FAIRCHILD SEMICONDUCTOR TM **SOD123 Packaging** Configuration: Figure 1.0 Customized Label **Packaging Description:** Packaging Description: SOD123 parts are shipped in tape. The carrier tape is made from a dissipative (carbon filled) polycarbonate resin. The cover tape is a multilayer film (Heat Activated Adhesive in nature) primarily composed of polyester film, adhesive layer, sealant, and anit-static sprayed agent. These relede parts in standard option are shipped with 3,000 units per 7" or 177cm diameter reel. The releds are dark blue in color and is made of polystyrene plastic (antistatic coated). Other option comes in 10,000 units per 13" or 330cm diameter reel. This and some other options are described in the Packaging Information table. These full reels are individually barrode labeled and Antistatic Cover Tape These full reels are individually barcode labeled and placed inside a pizza box (illustrated in figure 1.0) made of recyclable corrugated brown paper with a Fairchild logo printing. One pizza box contains three reels maximum. And these pizza boxes are placed inside a barcode labeled shipping box which comes in different sizes depending on the number of parts shipped. Static Dissipative F63TNR **Embossed Carrier Tape** 10.76 Cathode SOD123 Packaging Information Standard D87Z Packaging Option L99Z **SOD123 Unit Orientation** Packaging type TNR TNR 3,000 3,000 10,000 Qty per Reel/Tube/Bag 7" Dia 7" Dia 13" Reel Size 184x187x4 184x187x47 343x343x64 Box Dimension (mm) Max qty per Box 9,000 9,000 30,000 F63TNR Label 343mm x 342mm x 64mm Weight per unit (gm) 0.01 Intermediate box for D87Z Option 0.123 0.123 Weight per Reel (kg) No marking required Note/Comments F63TNR Label F63TNR Label sample 184mm x 187mm x 47mm Label QTY: 3000 Pizza Box for Standard Option D/C1: D9842 D/C2: SPEC REV: CPN: QTY1: QTY2: SOD123 Tape Leader and Trailer (F63TNR)3 Configuration: Figure 2.0 0 0 Components Trailer Tape 300mm minimum or Leader Tape 500mm minimum 125 empty pockets 75 empty pockets



SOD123 Embossed Carrier Tape



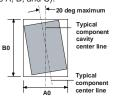


	Dimensions are in millimeter													
Pkg type	Α0	В0	w	D0	D1	E1	E2	F	P1	P0	КО	Т	Wc	Тс
SOD123 (8mm)	1.85 +/-0.10	3.94 +/-0.10	8.0 +/-0.3	1.50 +/-0.10	1.125 +/-0.125	1.75 +/-0.10	6.25 min	3.50 +/-0.05	4.0 +/-0.1	4.0 +/-0.1	1.50 +/-0.10	0.200 +/-0.020	5.2 +/-0.2	0.06 +/-0.02

Notes: A0, B0, and K0 dimensions are determined with respect to the EIA/Jedec RS-481 rotational and lateral movement requirements (see sketches A, B, and C).



Sketch A (Side or Front Sectional View)
Component Rotation

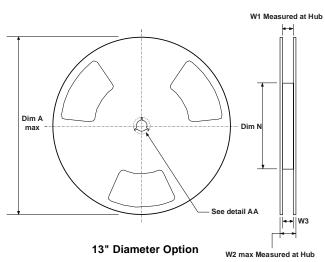


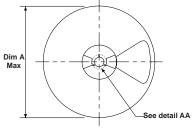
Sketch B (Top View)
Component Rotation

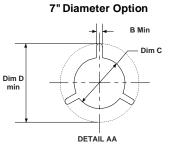


Sketch C (Top View)
Component lateral movement

SOD123 Reel Configuration: Figure 4.0





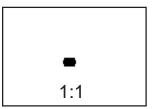


Dimensions are in inches and millimeters									
Tape Size	Reel Option	Dim A	Dim B	Dim C	Dim D	Dim N	Dim W1	Dim W2	Dim W3 (LSL-USL)
8mm	7" Dia	7.00 177.8	0.059 1.5	512 +0.020/-0.008 13 +0.5/-0.2	0.795 20.2	2.165 55	0.331 +0.059/-0.000 8.4 +1.5/0	0.567 14.4	0.311 - 0.429 7.9 - 10.9
8mm	13" Dia	13.00 330	0.059 1.5	512 +0.020/-0.008 13 +0.5/-0.2	0.795 20.2	4.00 100	0.331 +0.059/-0.000 8.4 +1.5/0	0.567 14.4	0.311 - 0.429 7.9 - 10.9

SOD-123 Tape and Reel Data and Package Dimensions, continued

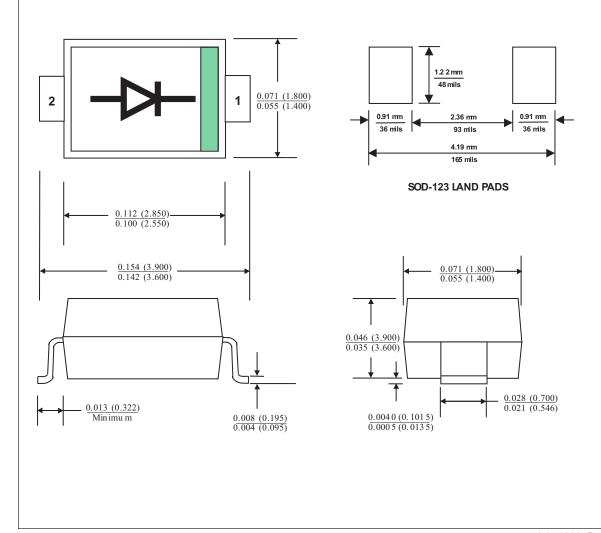
SOD-123 (FS PKG Code D6)





Scale 1:1 on letter size paper
Dimensions shown below are in:
inches [millimeters]

Part Weight per unit (gram): 0.01



TRADEMARKS

The following are registered and unregistered trademarks Fairchild Semiconductor owns or is authorized to use and is not intended to be an exhaustive list of all such trademarks.

FACT™ QFET™ FACT Quiet Series™ QS™

FAST[®] Quiet Series[™] SuperSOT[™]-3 GTO[™] SuperSOT[™]-6

DISCLAIMER

FAIRCHILD SEMICONDUCTOR RESERVES THE RIGHT TO MAKE CHANGES WITHOUT FURTHER NOTICE TO ANY PRODUCTS HEREIN TO IMPROVE RELIABILITY, FUNCTION OR DESIGN. FAIRCHILD DOES NOT ASSUME ANY LIABILITY ARISING OUT OF THE APPLICATION OR USE OF ANY PRODUCT OR CIRCUIT DESCRIBED HEREIN; NEITHER DOES IT CONVEY ANY LICENSE UNDER ITS PATENT RIGHTS, NOR THE RIGHTS OF OTHERS.

LIFE SUPPORT POLICY

FAIRCHILD'S PRODUCTS ARE NOT AUTHORIZED FOR USE AS CRITICAL COMPONENTS IN LIFE SUPPORT DEVICES OR SYSTEMS WITHOUT THE EXPRESS WRITTEN APPROVAL OF FAIRCHILD SEMICONDUCTOR CORPORATION. As used herein:

- 1. Life support devices or systems are devices or systems which, (a) are intended for surgical implant into the body, or (b) support or sustain life, or (c) whose failure to perform when properly used in accordance with instructions for use provided in the labeling, can be reasonably expected to result in significant injury to the user.
- 2. A critical component is any component of a life support device or system whose failure to perform can be reasonably expected to cause the failure of the life support device or system, or to affect its safety or effectiveness.

PRODUCT STATUS DEFINITIONS

Definition of Terms

Datasheet Identification	Product Status	Definition
Advance Information	Formative or In Design	This datasheet contains the design specifications for product development. Specifications may change in any manner without notice.
Preliminary	First Production	This datasheet contains preliminary data, and supplementary data will be published at a later date. Fairchild Semiconductor reserves the right to make changes at any time without notice in order to improve design.
No Identification Needed	Full Production	This datasheet contains final specifications. Fairchild Semiconductor reserves the right to make changes at any time without notice in order to improve design.
Obsolete	Not In Production	This datasheet contains specifications on a product that has been discontinued by Fairchild semiconductor. The datasheet is printed for reference information only.